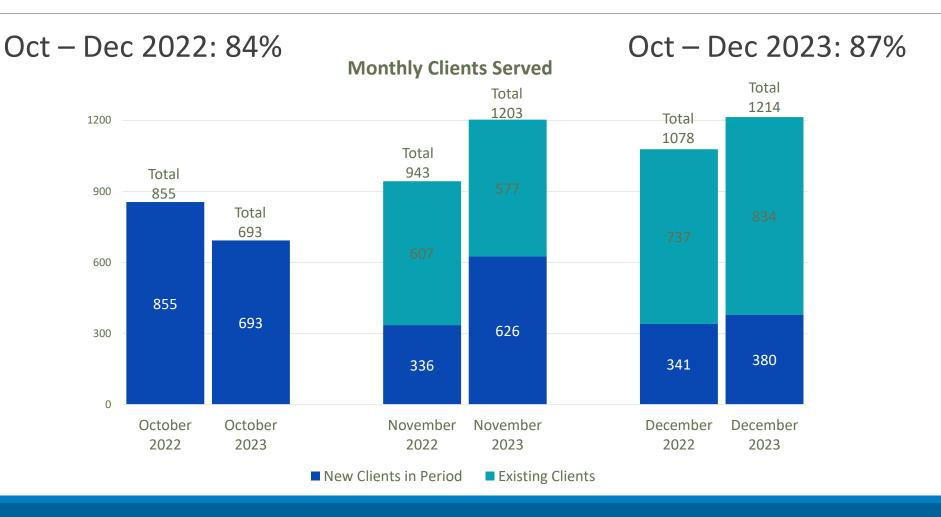


ECWS 2023

HMIS SUMMARY DATA



Utilization





Data Quality

DATA COMPLETENESS

88.25%

4 of 6 meeting 95%

Measured by percent of enrollments meeting completeness standard

95% for Emergency Shelter

DATA TIMELINESS

Project Start – 79%

• 2 of $6 \ge 95\%$

Project Exit – 76%

• 2 of $6 \ge 95\%$

Measured by percent of enrollments meeting timeliness standard.

5 days for Emergency Shelter

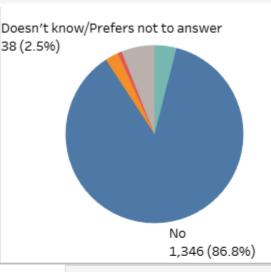
Veteran

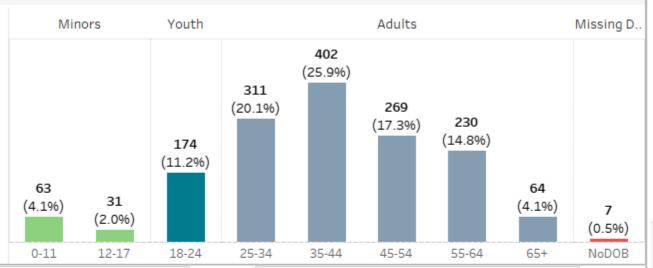
Age at Project Entry*

Demographics

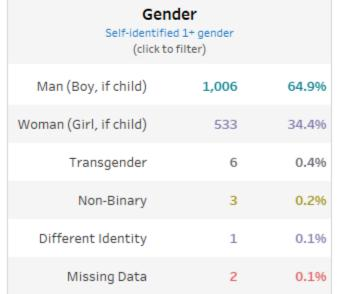
Self-reported U.S. Veteran status (click to filter)

*Age at most recent enrollment (or age at 10/1/2022 if entry was prior to this date)
(click to filter)



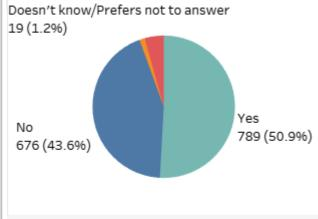


Race/Ethnicity Self-identified 1+ race/ethnicity; a client is counted in EACH applicable row (click to filter - if multiple selected, only those with ALL will remain)	
American Indian, Alaska Native, or Indigenous	55.3%
Asian or Asian American	3.0%
Black, African American, or African	13.6%
Hispanic/Latina/e/o	6.5%
Native Hawaiian or Pacific Islander	5.9%
White	38.0%
Doesn't know/Prefers not to answer	0.9%
Missing Data	0.2%





Self-reported disabling condition(s)



Alaska Mental Health Trust Condition

Self-reported AMHTA condition(s)

765 (49.3%)

Coordinated Entry

62.5% of clients active October – December 2023 also had an open enrollment in coordinated entry in the same period.



Exits

- ■1509 enrolled and sheltered people October December 2023
- •519 have exited and did not re-enroll in the period
 - Destinations for 80% of the exits are unknown
- 434 people exited and subsequently re-enrolled
 - This may just be a move from one facility to another
- Returns weren't reviewed due to limited period and few exits to permanent housing

Exit from Most Recent Enrollment: Destination Category



Additional Data

<u>Alaska Data and Reports — Institute for Community Alliances (icalliances.org)</u>

Contact: akhmis@icalliances.org